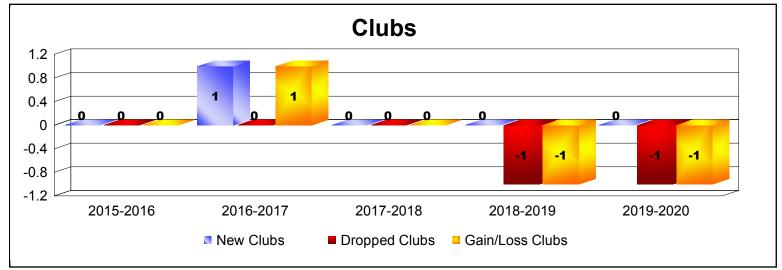
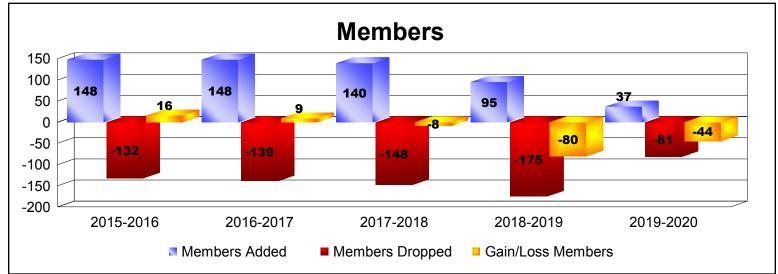
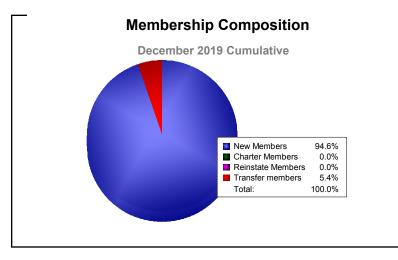
District 20 Y

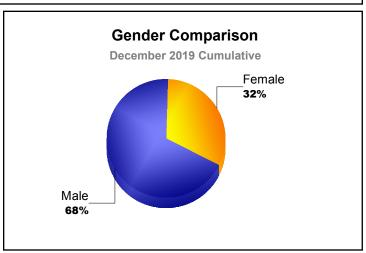
As of December 2019 Cumulative

Year	New Clubs	Dropped Clubs	Gain/ Loss Clubs	New Members	Charter Members	Reinstate Members	Transfer Members	Total Member Added	Total Members Dropped	Gain/ Loss Members
2015-2016	0	0	0	137	0	2	9	148	-132	16
2016-2017	1	0	1	114	27	4	3	148	-139	9
2017-2018	0	0	0	129	1	7	3	140	-148	-8
2018-2019	0	-1	-1	78	0	10	7	95	-175	-80
2019-2020	0	-1	-1	35	0	0	2	37	-81	-44
Average	0	0	0	99	6	5	5	114	-135	-21









MBR0065 Page 1 of 1 1/6/2020 4:34:54AM